



### GREIWING logistics for you GmbH Burghausen

**Report:** 89779 **Module:** Tank Cleaning

Date: September 30, 2021 Re-assessment: Expires on September 30, 2024

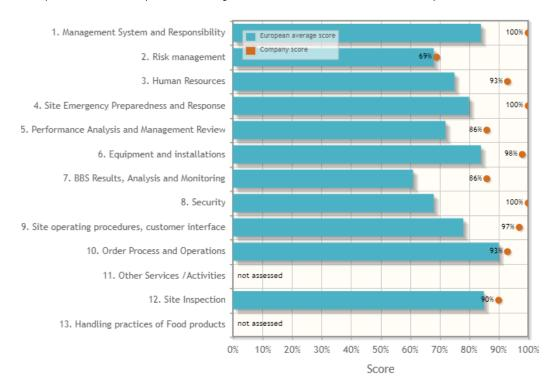
Country: Germany

#### **Summary Report**

Overall score of the company: 91%

#### **Industry Range of scores per section**

This chart shows the average scores of every SQAS section and the European average scores of every SQAS section of all companies with active reports that belong to the same SQAS module and the same questionnaire version.









# SQAS Attestation Safety and Quality Assessment for Sustainability

### GREIWING logistics for you GmbH Leipheim

 Report:
 89352
 Module:
 Tank Cleaning

 Date:
 May 5, 2021
 Re-assessment:
 Expires on May 5, 2024

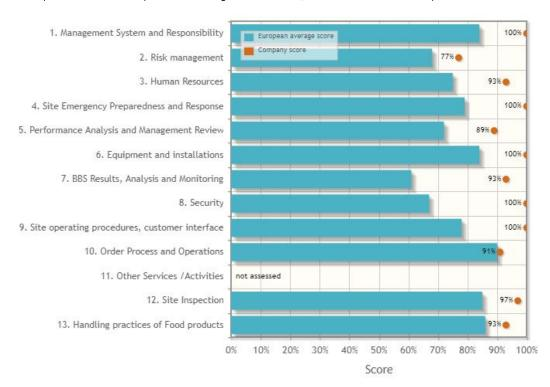
Country: Germany

#### **Summary Report**

Overall score of the company: 94%

#### **Industry Range of scores per section**

This chart shows the average scores of every SQAS section and the European average scores of every SQAS section of all companies with active reports that belong to the same SQAS module and the same questionnaire version.











Tank Cleaning

Draeger, M.

### GREIWING logistics for you GmbH Greven

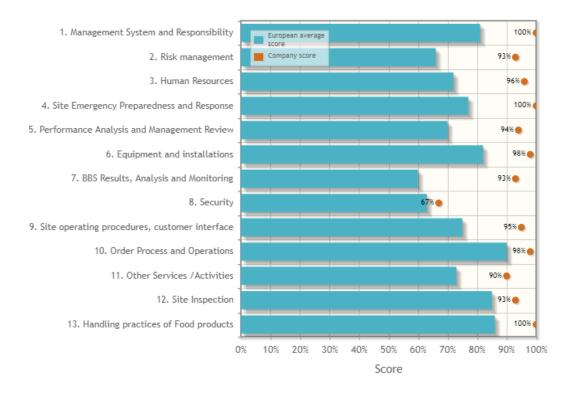
Report: 87890b Module:
Date: November 4, 2019 Assessor:

Country: Germany Re-assessment: Expires on November 4, 2022

Overall score of the company: 95%

#### **Industry Range of scores per section**

This chart shows the average scores of every SQAS section of the company report and the averages scores attributed to companies belonging to the same SQAS module.











### GREIWING logistics for you GmbH Duisburg

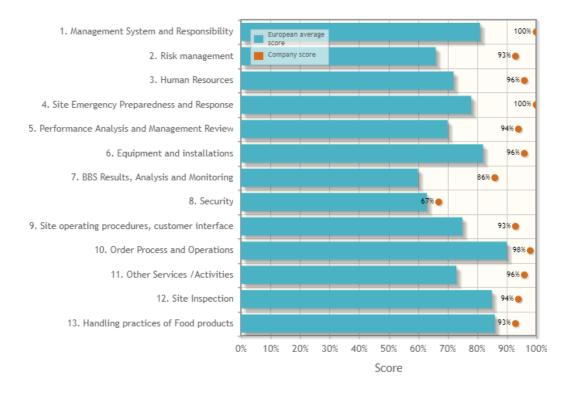
Report:88001bModule:Tank CleaningDate:December 6, 2019Assessor:Draeger, M.

Country: Germany Re-assessment: Expires on December 6, 2022

Overall score of the company: 95%

#### **Industry Range of scores per section**

This chart shows the average scores of every SQAS section of the company report and the averages scores attributed to companies belonging to the same SQAS module.











# GREIWING logistics for you GmbH Wesel

Report: 88002

Date: December 10, 2019

Country: Germany

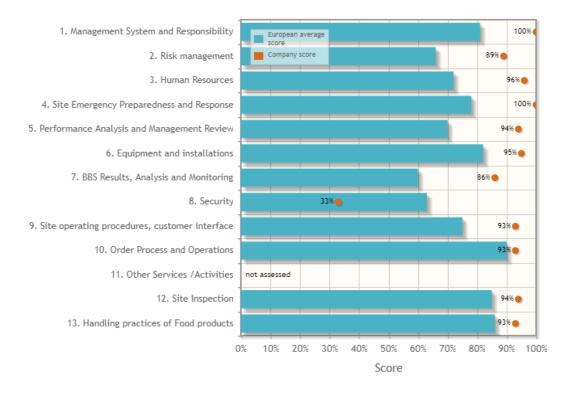
Module: Assessor: Re-assessment: Tank Cleaning Draeger, M.

Expires on December 10, 2022

#### Overall score of the company: 93%

#### **Industry Range of scores per section**

This chart shows the average scores of every SQAS section of the company report and the averages scores attributed to companies belonging to the same SQAS module.











# GREIWING logistics for you GmbH Worms

**Report:** 87891

Date: November 9, 2019

**Country:** Germany

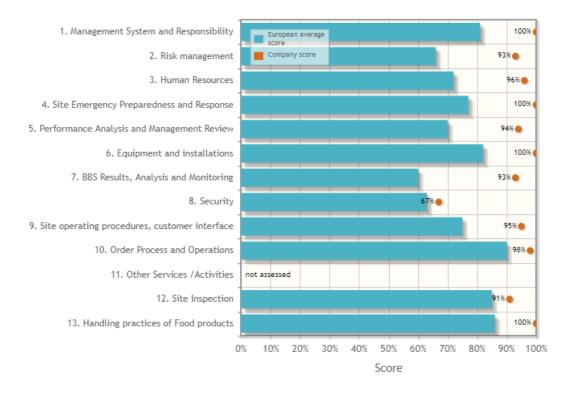
Module: Assessor: Re-assessment: Tank Cleaning Draeger, M.

Expires on November 9, 2022

Overall score of the company: 95%

#### **Industry Range of scores per section**

This chart shows the average scores of every SQAS section of the company report and the averages scores attributed to companies belonging to the same SQAS module.











### GREIWING logistics for you GmbH Duisburg

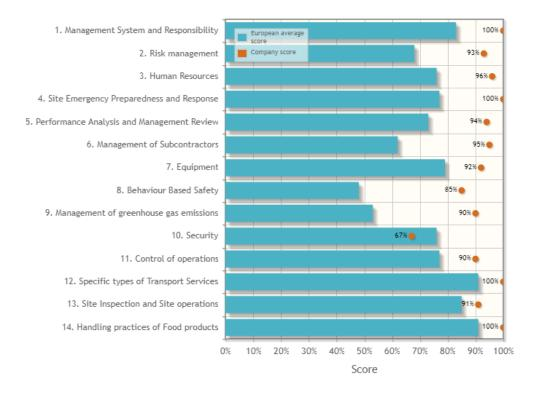
Report:88001aModule:Transport ServiceDate:December 6, 2019Assessor:Draeger, M.

Country: Germany Re-assessment: Expires on December 6, 2022

Overall score of the company: 93%

#### **Industry Range of scores per section**

This chart shows the average scores of every SQAS section of the company report and the averages scores attributed to companies belonging to the same SQAS module.











### GREIWING logistics for you GmbH Greven

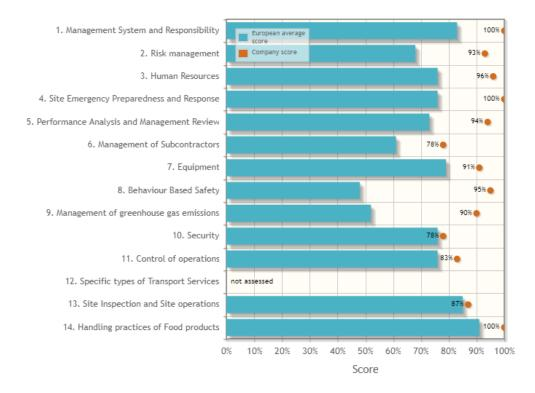
Report:87890aModule:Transport ServiceDate:November 4, 2019Assessor:Draeger, M.

Country: Germany Re-assessment: Expires on November 4, 2022

Overall score of the company: 90%

#### **Industry Range of scores per section**

This chart shows the average scores of every SQAS section of the company report and the averages scores attributed to companies belonging to the same SQAS module.











# GREIWING logistics for you GmbH Weiden

Report:87908Module:Transport ServiceDate:November 12, 2019Assessor:Draeger, M.

Country: Germany Re-assessment: Expires on November 12, 2022

Overall score of the company: 88%

#### **Industry Range of scores per section**

This chart shows the average scores of every SQAS section of the company report and the averages scores attributed to companies belonging to the same SQAS module.

